technical sheet



VFB

clamp for lifting and turning vertical or horizontal steel drums

ref.: **T6026 GB**

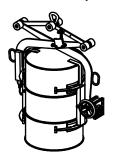
rev.: 8

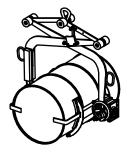
date: January 07 page: 1/2

Applications

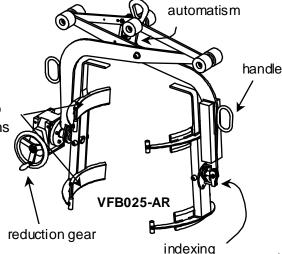
Lifting and turning steel drums - full or empty - diameter 600 mm (capacity 225 I).

The drum may be damped vertically or horizontally.





nytril pads resisting to hydrocarbons



Description

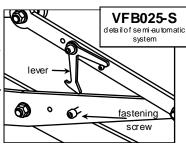
VFB025-S: this model is equipped with an open position automatic locking so as to lay down the drum without any intervention on the damp.

VFB025-A: this model is equipped with an automatic system allowing the drum's gripping and laying down without any intervention on the damp.

VFB025-AR: on top of the automatism, this model is fitted with a reduction gear so as to turn and empty the drum progressively and effortlessly.

All VFB have an indexing allowing to maintain the drum horizontally or vertically. Nytril coated pads ensure a great adherence and avoid drums' marking. Handles make the positioning easier.

Clamping is proportional to the load, thus minimising the drum deformation risk.



Functioning

VFB025-S: place the open damp over the drum. So as to perform lifting, the operator should activate the lever, holding it in the up position, while starting off the lift. Manual drum turning after unlocking of both indexing fingers. When laving down the load, the damp automatically locks itself open.

VFB025-A: place the open damp over the drum and activate the lifting means. The damp automatically grips the load. Manual drum turn after unlocking of both indexing fingers. When laying down the load, the operator must lower the clamp completely down on the drum so as to activate the locking system automatism. The damp is then locked open.

VFB025-AR*: VFB025-A model equipped with a reduction gear so as to empty the drum gradually and effortlessly (demultiplication factor about 1/64th).

* this model is fitted with a single indexing finger.

General characteristics

- Manufactured without load bearing welds.
- Hot epoxy coating.
- Safety factor: 3 in accordance with the EN 13155.2003 norm.
- Product conforms to the French regulation, in particular the decree of 01/03/2004 relating to the check on lifting devices and the European Directive n°98/37.
- Product with EC marking and delivered with a declaration of conformity and instructions for use.



Subjected to technical modification without notice - Non contractual document.

technical sheet



VFB

clamp for lifting and turning vertical or horizontal steel drums

ref.: **T 6026 GB** rev.: **8**

date: January 07

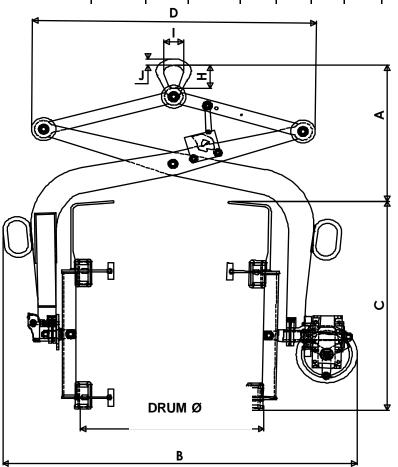
page: 2/2

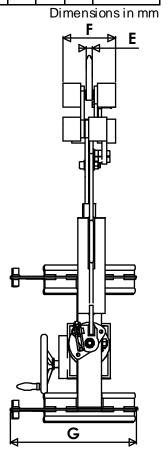
Important instructions

- Make sure the pads are free from grease or oil.
- Degrease the pads regularly.
- Do not lift greasy or oily drums.
- Not suitable for plastic drums.
- Do not lift drums with sizes exceeding the opening capacity of the clamp used.
- Make sure jaw reinforcements are above the drum in horizontal position, otherwise the damp cannot be removed once the drum has been laid down.
- When handling and transporting the drum, make sure the indexing finger(s) are(is) well locked so as to prevent the load untimely turning.
- The minimum weight of lifting load should be equal to 5% of the damp's WLL (eg if damps WLL is 1000 kg, then minimum weight is 50 kg). This value is given for a damp in perfect working order and respecting Tractel Solutions SAS conditions of use and recommendations. Consult Tractel in case of loads with weight inferior to the minimum recommended value.
- Lifting clamps are not suitable for creating permanent joints.
- Working temperature: -20° to +90°C.

Dimensional characteristics

Ref.	Group code	WLL kg	Drum Ø	Α	В	С	D	E	F	G	н	ı	٦	Weight kg
VFB 03 S	51218	300	600	465	946	730	930	20	86	425	80	64	23	53
VFB 03 A	51228	300	600	465	946	730	930	20	170	425	80	64	23	58
VFB 03 AR	51238	300	600	465	1175	730	930	20	170	425	80	64	23	80





Tracte Sas